

Assessment of the Storage Efficacy of Compounds by AC_{50} Determination Using the DISPENDIX I.DOT HT.60 Source Plates and Roylan Developments StoragePod System

White Paper, Dr. Holger Armbruster, Global Product Manager DISPENDIX GmbH, Stuttgart, Germany



Introduction

Successful assessment of small molecule compound storage in I.DOT Source Plates at 4°C and -20°C using cellular assays

This white paper highlights the **compound storage capabilities of I.DOT HT source plates** in combination with the Roylan Developments StoragePod system. The results not only affirm the suitability of I.DOT HT.60 source plates for storing small molecule compounds but also demonstrate that the I.DOT non-contact, low-volume liquid handler **determined** AC_{50} values of 21 small molecule compounds reproducibly. Furthermore, these data suggest that the I.DOT performs equally well compared to the Echo Acoustic Liquid Handler in terms of both source plate storage and dispensing performance, while offering multiple substantial advantages over the acoustic dispensing technology.

The Immediate Drop on Demand Technology (I.DOT; *Fig. 1*) is ideally suited for **low-volume**, high throughput applications. It allows dispensing volumes as low as **2.55 nL** at a **0.1 nL resolution** through eight independent dispensing channels, offering flexibility in droplet size at a speed of **100 droplets per second**. The droplets are dispensed from a pore at the bottom of the 96-well or 384-well source plate and each droplet is detected and counted by an **optical sensor** before entering the target plate. The technology dispenses target volumes at a precision of <8% CV while providing **in-process quality control**.

The **Roylan Developments StoragePod** system (*Fig. 1*) allows for **storing lidded I.DOT source plates** in a hermetically sealed storage environment. The user simply places the SBS format labware in the StoragePod and closes the system. The StoragePod utilizes a flow of **nitrogen to create a dry, low oxygen and moisture** content storage environment. This controlled atmosphere is maintained until the user decides to access the StoragePod for retrieving stored compounds. Various designs of StoragePods are available, and their **modular nature** allows for the use of multiple pods, offering flexibility and expansion to meet evolving storage needs.



Figure 1. DISPENDIX I.DOT HT non-contact, low-volume liquid handler (left), Roylan Developments Storage Pod (middle), HT.60 Source Plate for I.DOT HT (right)

Materials and Methods

To assess the storage capabilities of I.DOT source plates, dose-response curves of 21 small molecule compounds (90% DMSO, highest compound concentration 10 μ M) were transferred from a stock plate to 384-well I.DOT HT source plates (HT.60 plates). Subsequently, 250 nL of each compound dilution were dispensed from the source plate into 384-well intermediate plates. These intermediate plates were used to conduct a fluorescence cell viability assay with HEK293 cells. Following the completion of the experiment at day zero using two source and intermediate plates, a set of two lidded I.DOT source plates were placed in a StoragePod and stored for eight weeks at 4°C and -20°C, respectively. After storage period, the HT.60 source plates were utilized to repeat the cell viability assay. In parallel, the same experiment (*Fig. 2*) was carried out using an Echo liquid handler and the corresponding source labware.

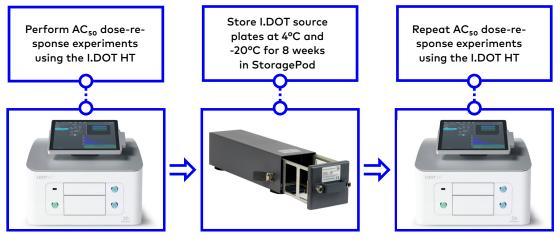


Figure 2. Experimental Workflow

Results

After completion of the experiments, AC_{so} values (half-maximum response concentrations) were determined for the **21 compounds** both before and after the **eight-week storage period**. Using a Pearson correlation analysis, the measured AC_{so} values were compared against the recorded AC_{so} values.

With a **strong correlation** before (r = 0.9850, P < 0.0001) as well as after the eight weeks storage period (4°C storage: r = 0.9730, P < 0.0001; -20°C storage: r = 0.9730, P < 0.0001), these data showcase the **efficacy** of I.DOT HT.60 source plates for compound storage as well as the ability of the I.DOT to consistently reproduce the recorded AC_{50} values.

When comparing the AC_{so} values before and after the eight-week storage period, these data suggests that there is **no significant impact of storage at 4°C or 20°C** (*Fig. 3*).

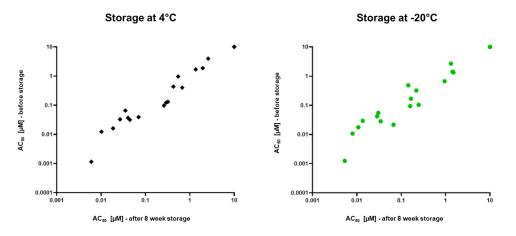


Figure 3. Correlation of AC₅₀ values before and after eight week storage at 4°C and -20°C. Pearson correlation for 4°C storage: r = 0.9968, P < 0.0001. Pearson correlation for -20°C storage: r = 0.9972, P < 0.0001.

Further, the AC₅₀ values obtained with the I.DOT non-contact, low-volume liquid handler showed **robust correlation** with the AC₅₀ **values obtained using the Echo** acoustic liquid handle for both 4°C and -20°C storage conditions (r = 0.9987, P < 0.0001, and r = 0.9997, P < 0.0001, respectively).

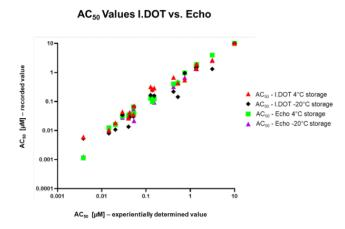


Figure 4. ACso values determined using the I.DOT vs. Echo determined values. Pearson correlation I.DOT vs. Echo, 4°C storage: r = 0.9987, P < 0.0001. Pearson correlation I.DOT vs. Echo, -20°C storage: r = 0.9997, P < 0.0001.

The data presented in this white paper **underscores the potential** of I.DOT HT.60 source plates for **compound storage** and highlights the ability of the I.DOT system to **reliably dispense small molecule compounds** for dose-response experiments. Furthermore, the comparison of AC_{so} values between the I.DOT and the Echo liquid handler showed a **robust correlation** at both **4°C and -20°C storage** conditions. This emphasizes the reliability StoragePod system for I.DOT source plate storage.





©2021 BICO AB. All rights reserved. Duplication and/or reproduction of all or any portion of this document without the express written consent of BICO is strictly forbidden. Nothing contained herein shall constitute any warranty, express or implied, as to the performance of any products described herein. Any and all warranties applicable to any products are set forth in the applicable terms and conditions of sale accompanying the purchase of such product. BICO provides no warranty and hereby disclaims any and all warranties as to the use of any third-party products or protocols described herein. The use of products described herein is subject to certain restrictions as set forth in the applicable terms and conditions of such product. BICO may refer to the products or services offered by other companies by their brand name or company name solely for clarity and does not claim any rights to those third-party marks or names. BICO products may be covered by one or more patents. The use of products described herein is subject to BICO's terms and conditions of sale and such other terms that have been agreed to in writing between BICO and user. All products and services described herein are intended FOR RESEARCH USE ONLY and NOT FOR USE IN DIAGNOSTIC PROCEDURES.

The use of BICO products in practicing the methods set forth herein has not been validated by BICO, and such nonvalidated use is NOT COVERED BY BICO'S STANDARD WARRANTY, AND BICO HEREBY DISCLAIMS ANY AND ALL WARRANTIES FOR SUCH USE. Nothing in this document should be construed as altering, waiving or amending in any manner BICO's terms and conditions of sale for the instruments, consumables or software mentioned, including without limitation such terms and conditions relating to certain use restrictions, limited license, warranty and limitation of liability, and nothing in this document shall be deemed to be Documentation, as that term is set forth in such terms and conditions of sale. Nothing in this document shall be construed as any representation by BICO that it currently or will at any time in the future offer or in any way support any application set forth herein.

info@bico.com